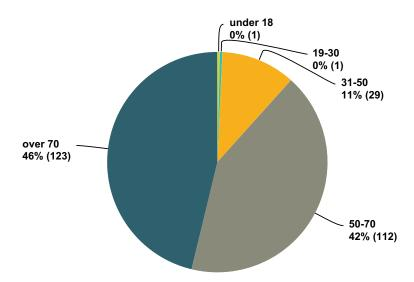
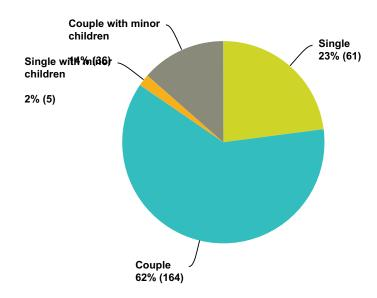
Q2 What is your age range?



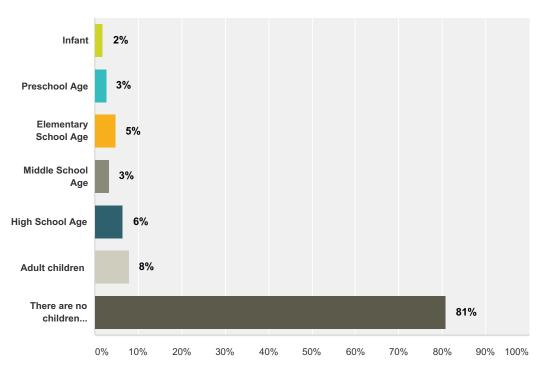
Answer Choices	Responses	
under 18	0%	1
19-30	0%	1
31-50	11%	29
50-70	42%	112
over 70	46%	123
Total		266

Q3 Which is the closest description of your current family living in home?



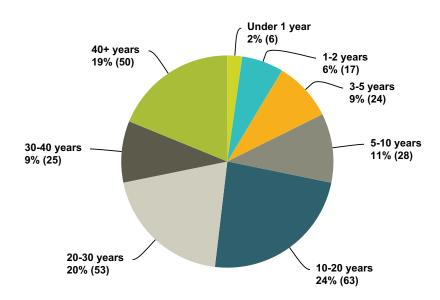
Answer Choices	Responses	
Single	23%	61
Couple	62%	164
Single with minor children	2%	5
Couple with minor children	14%	36
Total		266

Q4 If children are living in home, what are their ages? (Please choose all that apply)



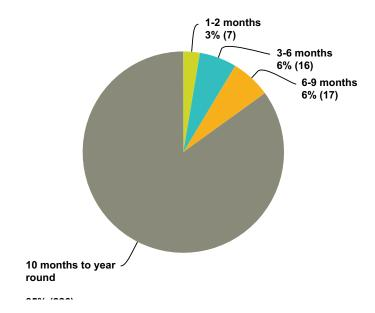
swer Choices	Responses	
Infant	2%	5
Preschool Age	3%	7
Elementary School Age	5%	13
Middle School Age	3%	9
High School Age	6%	17
Adult children	8%	21
There are no children currently in the home	81%	215
tal Respondents: 266		

Q5 How long have you attended Christ Church?



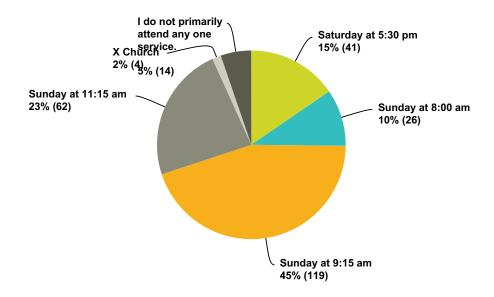
Answer Choices	Responses	
Under 1 year	2%	6
1-2 years	6%	17
3-5 years	9%	24
5-10 years	11%	28
10-20 years	24%	63
20-30 years	20%	53
30-40 years	9%	25
40+ years	19%	50
Total		266

Q6 How many months per year do you worship at Christ Church?



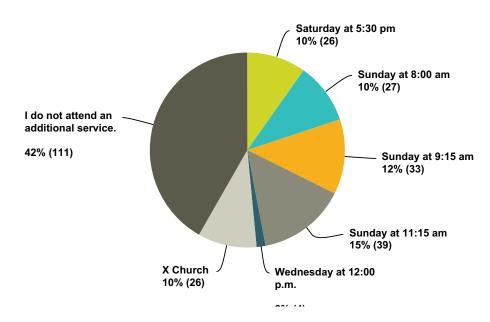
Answer Choices	Responses	
1-2 months	3%	7
3-6 months	6%	16
6-9 months	6%	17
10 months to year round	85%	226
Total		266

Q7 Which service do you primarily attend?



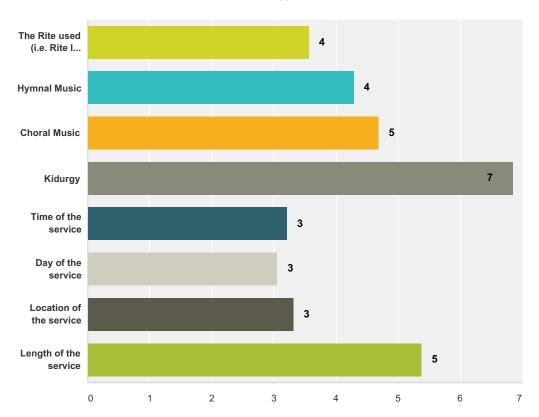
Answer Choices	Responses	
Saturday at 5:30 pm	15%	41
Sunday at 8:00 am	10%	26
Sunday at 9:15 am	45%	119
Sunday at 11:15 am	23%	62
Wednesday at 12:00 p.m.	0%	0
X Church	2%	4
I do not primarily attend any one service.	5%	14
Total		266

Q8 What service do you attend apart from your primary service?



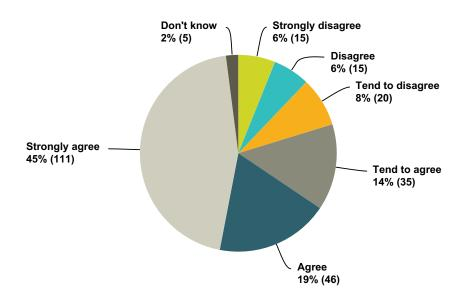
Answer Choices	Responses	
Saturday at 5:30 pm	10%	26
Sunday at 8:00 am	10%	27
Sunday at 9:15 am	12%	33
Sunday at 11:15 am	15%	39
Wednesday at 12:00 p.m.	2%	4
X Church	10%	26
I do not attend an additional service.	42%	111
Total		266

Q9 Please rank from most important to least important the things about your regular worship service that are important to you: (Please note you can only make one choice per column)



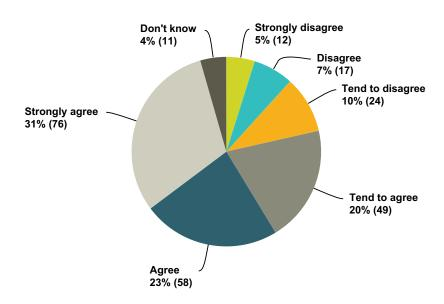
	Most Important	2nd	3rd	4th	5th	6th	7th	Least Important	Total
The Rite used (i.e. Rite I, Rite II, Healing, X Church)	33%	8%	8%	17%	9%	14%	7%	6%	
	66	15	16	34	17	27	13	12	200
Hymnal Music	6%	17%	18%	11%	17%	19%	9%	4%	
	10	30	33	19	30	34	17	7	180
Choral Music	8%	7%	14%	14%	15%	19%	17%	5%	
	14	13	25	25	27	34	29	8	17
Kidurgy	2%	3%	2%	6%	6%	5%	21%	56%	
	4	5	4	10	10	9	37	99	178
Time of the service	20%	24%	20%	12%	9%	10%	4%	2%	
	38	46	39	23	18	19	8	3	19
Day of the service	20%	33%	13%	11%	9%	8%	6%	1%	
	35	56	22	19	16	13	10	1	17:
Location of the service	26%	15%	18%	14%	10%	8%	6%	3%	
	49	28	35	27	19	15	12	6	19
Length of the service	5%	8%	11%	13%	14%	8%	19%	23%	
	9	15	21	26	27	15	37	45	19

Q10 When I think about my ideal service, having music in that service is very important to me.



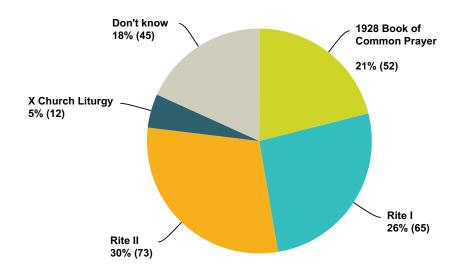
Answer Choices	Responses	
Strongly disagree	6%	15
Disagree	6%	15
Tend to disagree	8%	20
Tend to agree	14%	35
Agree	19%	46
Strongly agree	45%	111
Don't know	2%	5
Total		247

Q11 When I think about my ideal service, having a choir lead the congregation in music is very important to me.



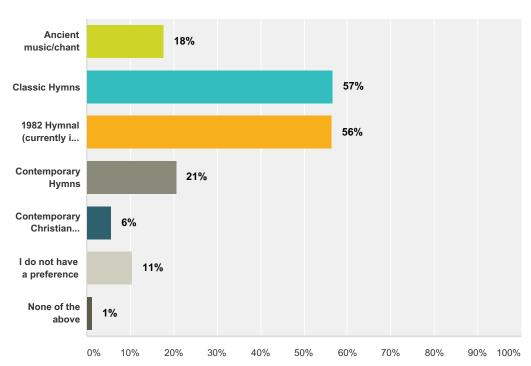
Answer Choices	Responses
Strongly disagree	5% 12
Disagree	7% 17
Tend to disagree	10% 24
Tend to agree	20% 49
Agree	23% 58
Strongly agree	31% 76
Don't know	4% 11
Total	247

Q12 When I think about my ideal service, it would include the following liturgy or Rite:



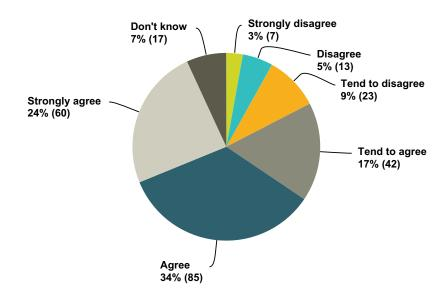
Answer Choices	Responses	
1928 Book of Common Prayer	21%	52
Rite I	26%	65
Rite II	30%	73
Healing Liturgy	0%	0
X Church Liturgy	5%	12
Don't know	18%	45
Total		247

Q13 My preferred style of music for worship is (please check all that apply):



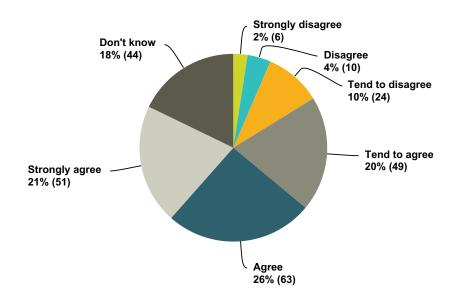
Answer Choices	Responses	
Ancient music/chant	18%	44
Classic Hymns	57%	140
1982 Hymnal (currently in our pews)	56%	139
Contemporary Hymns	21%	51
Contemporary Christian Pop/Rock Music	6%	14
I do not have a preference	11%	26
None of the above	1%	3
Total Respondents: 247		

Q14 I find the service that I primarily attend to be child and family friendly.



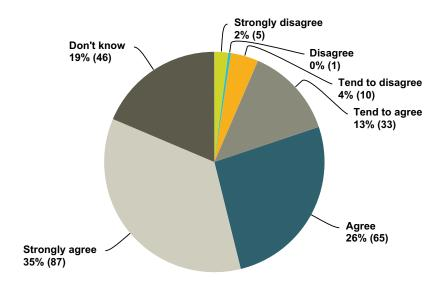
Answer Choices	Responses	
Strongly disagree	3%	7
Disagree	5%	13
Tend to disagree	9%	23
Tend to agree	17%	42
Agree	34%	85
Strongly agree	24%	60
Don't know	7%	17
Total		247

Q15 I believe it is important that Christ Church designate one weekend liturgy as a "family" liturgy.



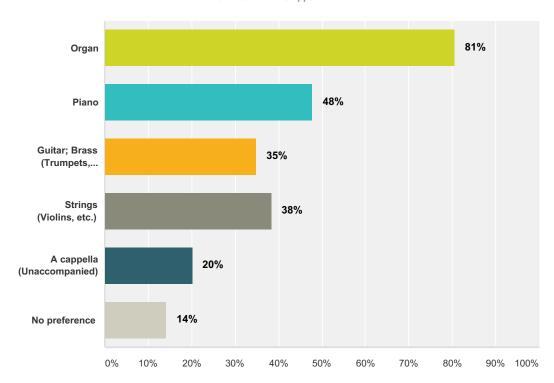
Answer Choices	Responses
Strongly disagree	2% 6
Disagree	4% 10
Tend to disagree	10% 24
Tend to agree	20% 49
Agree	26% 63
Strongly agree	21% 51
Don't know	18% 44
Total	247

Q16 I believe it is important that Christ Church continue to offer Kidurgy (Children's Liturgy) as a part of the Sunday morning schedule.



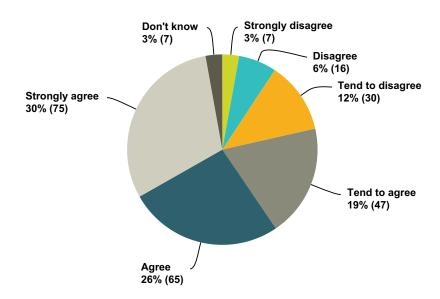
Answer Choices	Responses	
Strongly disagree	2%	5
Disagree	0%	1
Tend to disagree	4%	10
Tend to agree	13%	33
Agree	26%	65
Strongly agree	35%	87
Don't know	19%	46
Total		247

Q17 The type of instrument I prefer to accompany our congregational music is (please check all that apply):



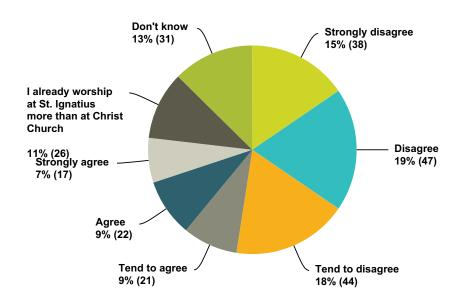
Answer Choices	Responses	
Organ	81%	199
Piano	48%	118
Guitar; Brass (Trumpets, etc.)	35%	86
Strings (Violins, etc.)	38%	95
A cappella (Unaccompanied)	20%	50
No preference	14%	35
Total Respondents: 247		

Q18 It is important to me that our congregation kneel during certain portions of the liturgy.



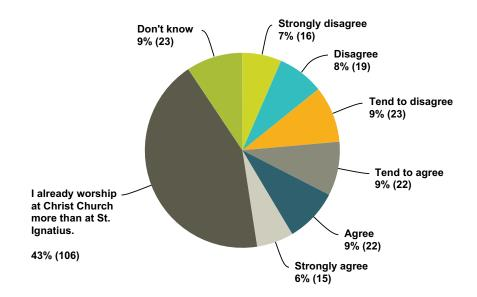
Answer Choices	Responses	
Strongly disagree	3%	7
Disagree	6%	16
Tend to disagree	12%	30
Tend to agree	19%	47
Agree	26%	65
Strongly agree	30%	75
Don't know	3%	7
Total		247

Q19 If there were more weekend options for worship at St. Ignatius, I would be more likely to worship at St. Ignatius instead of Christ Church.



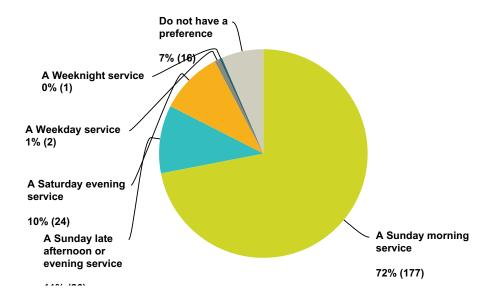
Answer Choices	Responses	
Strongly disagree	15%	38
Disagree	19%	47
Tend to disagree	18%	44
Tend to agree	9%	21
Agree	9%	22
Strongly agree	7%	17
I already worship at St. Ignatius more than at Christ Church	11%	26
Don't know	13%	31
Total		246

Q20 If there were more weekend options for worship at Christ Church, I would be more likely to worship at Christ Church instead of St. Ignatius.



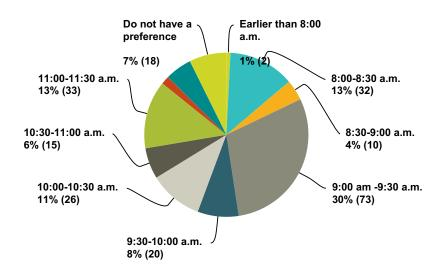
Answer Choices	Responses	
Strongly disagree	7%	16
Disagree	8%	19
Tend to disagree	9%	23
Tend to agree	9%	22
Agree	9%	22
Strongly agree	6%	15
I already worship at Christ Church more than at St. Ignatius.	43%	106
Don't know	9%	23
Total		246

Q21 If given a choice, my preferred time for weekly worship would be:



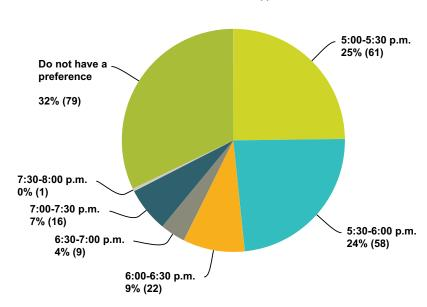
Answer Choices	Responses	
A Sunday morning service	72%	177
A Sunday late afternoon or evening service	11%	26
A Saturday evening service	10%	24
A Weekday service	1%	2
A Weeknight service	0%	1
Do not have a preference	7%	16
Total		246

Q22 For Sunday worship my preferred start time of worship is:



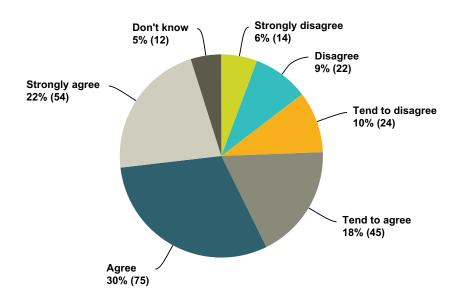
swer Choices	Responses	
Earlier than 8:00 a.m.	1%	2
8:00-8:30 a.m.	13%	32
8:30-9:00 a.m.	4%	10
9:00 am -9:30 a.m.	30%	73
9:30-10:00 a.m.	8%	20
10:00-10:30 a.m.	11%	26
10:30-11:00 a.m.	6%	15
11:00-11:30 a.m.	13%	33
11:30-12:00 p.m.	2%	4
Later than 12:00 p.m.	5%	13
Do not have a preference	7%	18
tal		246

Q23 For a weeknight or Saturday evening service, my preferred start time of worship is:



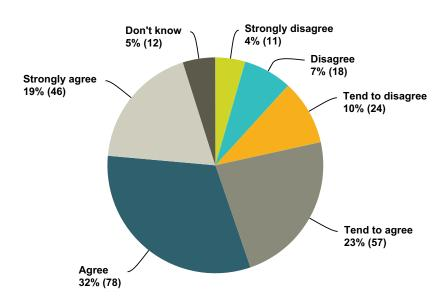
Answer Choices	Responses	
5:00-5:30 p.m.	25%	61
5:30-6:00 p.m.	24%	58
6:00-6:30 p.m.	9%	22
6:30-7:00 p.m.	4%	9
7:00-7:30 p.m.	7%	16
7:30-8:00 p.m.	0%	1
Later than 8:00 p.m.	0%	0
Do not have a preference	32%	79
Total		246

Q24 If the worship service I most frequently attend were to begin 30 minutes earlier I would still continue to attend that service.



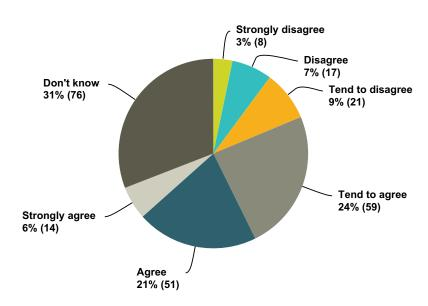
Answer Choices	Responses	
Strongly disagree	6%	14
Disagree	9%	22
Tend to disagree	10%	24
Tend to agree	18%	45
Agree	30%	75
Strongly agree	22%	54
Don't know	5%	12
otal		246

Q25 If the worship service I most frequently attend were to begin 30 minutes later I would still continue to attend that service.



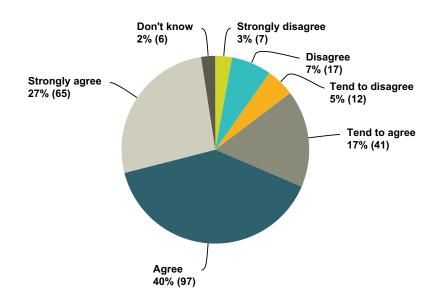
Answer Choices	Responses	
Strongly disagree	4%	11
Disagree	7%	18
Tend to disagree	10%	24
Tend to agree	23%	57
Agree	32%	78
Strongly agree	19%	46
Don't know	5%	12
Total		246

Q26 If we decide to add onto or change our worship there may be some additional expenses. As a result, I am willing to increase my giving to support these changes.



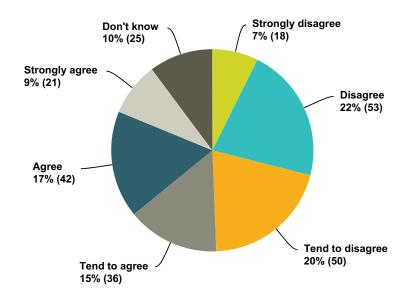
Answer Choices	Responses	
Strongly disagree	3%	8
Disagree	7%	17
Tend to disagree	9%	21
Tend to agree	24%	59
Agree	21%	51
Strongly agree	6%	14
Don't know	31%	76
Total		246

Q27 I am satisfied with the availability of seating at the worship service that I most frequently attend.



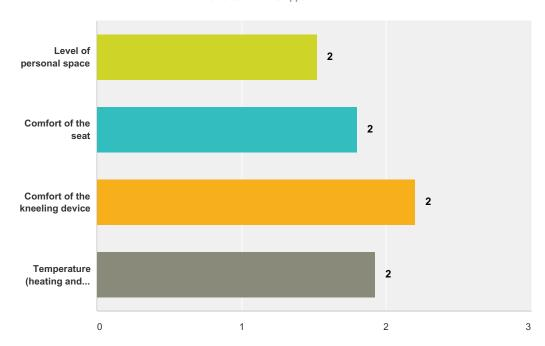
Answer Choices	Responses	
Strongly disagree	3%	7
Disagree	7%	17
Tend to disagree	5%	12
Tend to agree	17%	41
Agree	40%	97
Strongly agree	27%	65
Don't know	2%	6
Total		245

Q28 I would be less likely to attend worship if I had to wait for a prior service to finish before I could be seated for my worship service.



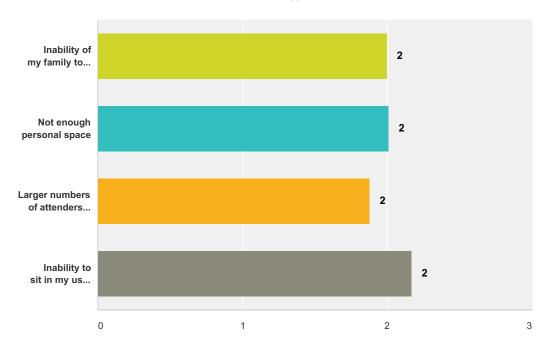
Answer Choices	Responses	
Strongly disagree	7%	18
Disagree	22%	53
Tend to disagree	20%	50
Tend to agree	15%	36
Agree	17%	42
Strongly agree	9%	21
Don't know	10%	25
Total		245

Q29 During my worship experience, my level of comfort in the following areas is: (Please rate each item)



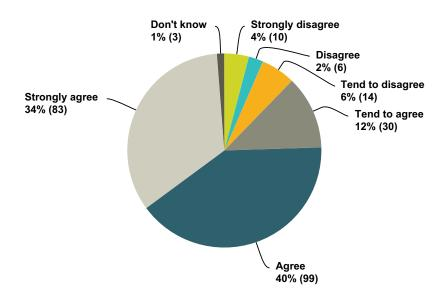
	Very Comfortable	Somewhat Comfortable	Somewhat Uncomfortable	Very Uncomfortable	Don't Know	Total
Level of personal space	62%	30%	5%	2%	1%	
	151	72	12	6	3	244
Comfort of the seat	38%	49%	10%	2%	2%	
	92	118	24	4	4	242
Comfort of the kneeling device	33%	34%	19%	8%	6%	
	79	83	46	20	14	242
Temperature (heating and cooling	37%	42%	15%	4%	2%	
system)	90	101	36	10	5	242

Q30 The following would impact or not impact my attendance at my regular worship service: (Please only one response per row)



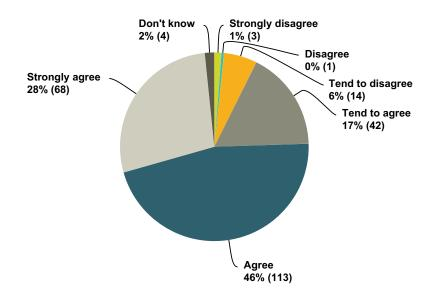
	Less likely to attend	Would not affect attendance	Does not apply/ Don't know	Total
Inability of my family to sit together	34%	31%	34%	
	84	76	84	244
Not enough personal space	21%	57%	22%	
	52	138	54	244
Larger numbers of attenders during holidays (i.e. Easter,	22%	67%	11%	
Christmas)	55	164	26	245
Inability to sit in my usual seat	1%	81%	18%	
	2	198	43	243

Q31 During my usual worship service, I am satisfied with my ability to hear the service.



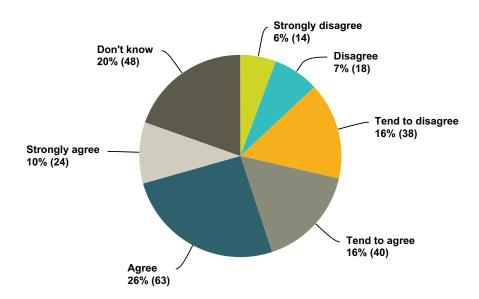
Answer Choices	Responses	
Strongly disagree	4%	10
Disagree	2%	6
Tend to disagree	6%	14
Tend to agree	12%	30
Agree	40%	99
Strongly agree	34%	83
Don't know	1%	3
Total		245

Q32 During my usual worship service, I am satisfied with my ability to see the liturgy.



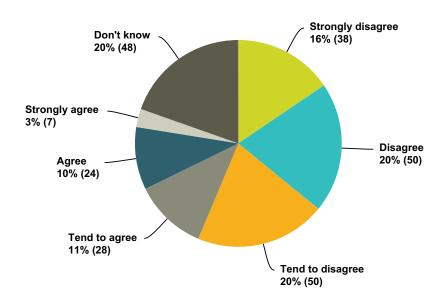
Answer Choices	Responses	
Strongly disagree	1%	3
Disagree	0%	1
Tend to disagree	6%	14
Tend to agree	17%	42
Agree	46%	113
Strongly agree	28%	68
Don't know	2%	4
Total		245

Q33 When attending worship or events in Parish Hall, I am satisfied with my ability to hear what is happening.



Answer Choices	Responses	
Strongly disagree	6%	14
Disagree	7%	18
Tend to disagree	16%	38
Tend to agree	16%	40
Agree	26%	63
Strongly agree	10%	24
Don't know	20%	48
Total		245

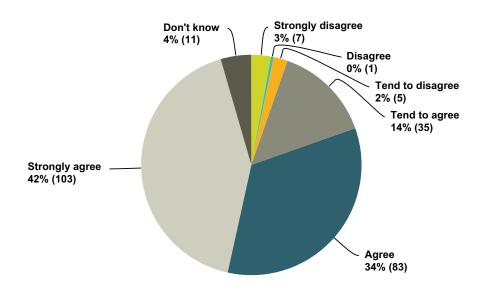
Q34 I do or would enjoy worshiping in the Parish Hall as it is currently configured.



Answer Choices	Responses	
Strongly disagree	16%	38
Disagree	20%	50
Tend to disagree	20%	50
Tend to agree	11%	28
Agree	10%	24
Strongly agree	3%	7
Don't know	20%	48
Total		245

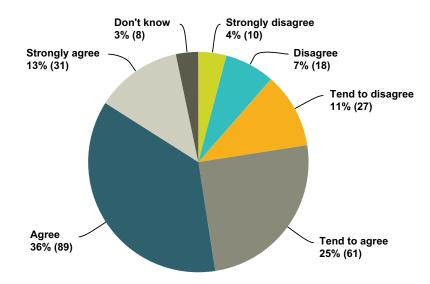
Q35 I feel that it is a part of our mission as a congregation to accommodate growth in numbers and to make new people comfortable in our worship space and other facilities.

Answered: 245 Skipped: 21



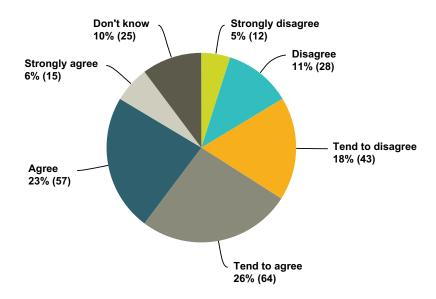
Answer Choices	Responses	
Strongly disagree	3%	7
Disagree	0%	1
Tend to disagree	2%	5
Tend to agree	14%	35
Agree	34%	83
Strongly agree	42%	103
Don't know	4%	11
Total		245

Q36 When I attend worship finding parking is easy.



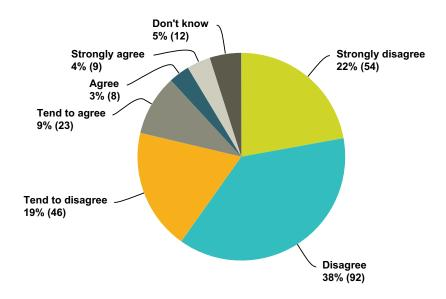
Answer Choices	Responses	
Strongly disagree	4%	10
Disagree	7%	18
Tend to disagree	11%	27
Tend to agree	25%	61
Agree	36%	89
Strongly agree	13%	31
Don't know	3%	8
Total		244

Q37 During worship services, there are adequate parking spaces available for our congregation and guests.



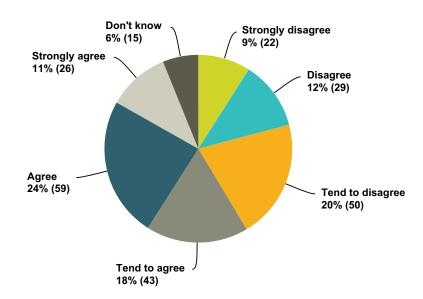
Answer Choices	Responses	
Strongly disagree	5%	12
Disagree	11%	28
Tend to disagree	18%	43
Tend to agree	26%	64
Agree	23%	57
Strongly agree	6%	15
Don't know	10%	25
Total		244

Q38 I am frequently unhappy with the distance I have to walk from my parking space to worship.



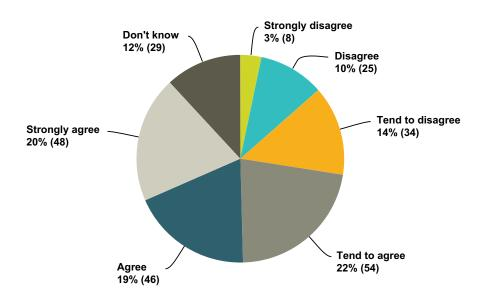
Answer Choices	Responses	
Strongly disagree	22%	54
Disagree	38%	92
Tend to disagree	19%	46
Tend to agree	9%	23
Agree	3%	8
Strongly agree	4%	9
Don't know	5%	12
Total		244

Q39 I feel that our parking is safe with adequate lighting, terrain, and road crossing signs.



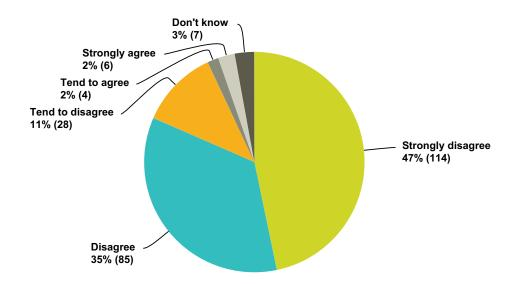
Answer Choices	Responses	
Strongly disagree	9%	22
Disagree	12%	29
Tend to disagree	20%	50
Tend to agree	18%	43
Agree	24%	59
Strongly agree	11%	26
Don't know	6%	15
Total		244

Q40 I feel that our parking is in need of repair (i.e. resurfacing, clear markings, etc.).



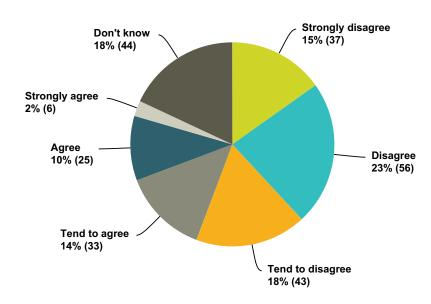
Answer Choices	Responses	
Strongly disagree	3%	8
Disagree	10%	25
Tend to disagree	14%	34
Tend to agree	22%	54
Agree	19%	46
Strongly agree	20%	48
Don't know	12%	29
Total		244

Q41 My problems with parking affect my regular worship attendance.



Answer Choices	Responses	
Strongly disagree	47%	114
Disagree	35%	85
Tend to disagree	11%	28
Tend to agree	2%	4
Agree	0%	0
Strongly agree	2%	6
Don't know	3%	7
Total		244

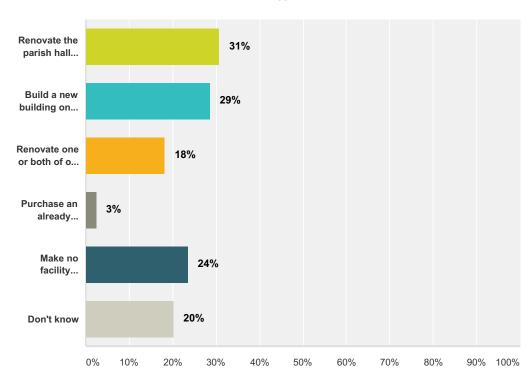
Q42 I feel that our parking and worship spaces are currently accessible and comfortable to those with mobility issues.



Answer Choices	Responses
Strongly disagree	15% 37
Disagree	23% 56
Tend to disagree	18% 43
Tend to agree	14% 33
Agree	10% 25
Strongly agree	2% 6
Don't know	18% 44
Total	244

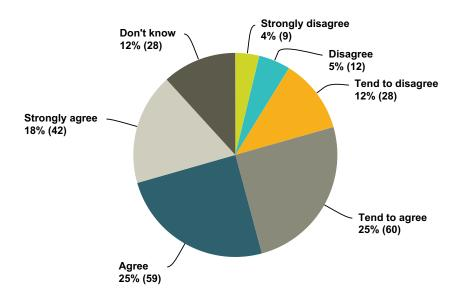
Q43 In order to make additional room for the parish's worship and ministry I believe our congregation should: (Check all that apply)





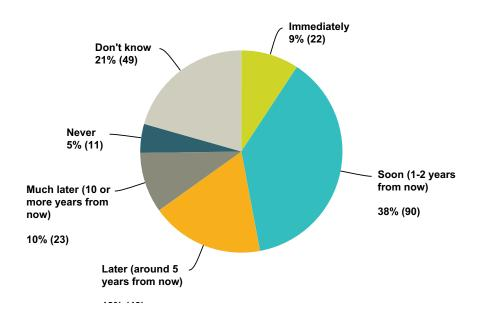
nswer Choices	Responses	
Renovate the parish hall facilities	31%	73
Build a new building on undeveloped land	29%	68
Renovate one or both of our existing worship spaces	18%	43
Purchase an already existing building	3%	6
Make no facility changes	24%	56
Don't know	20%	48
otal Respondents: 238		

Q44 I am in favor of creating more parking in the near future.



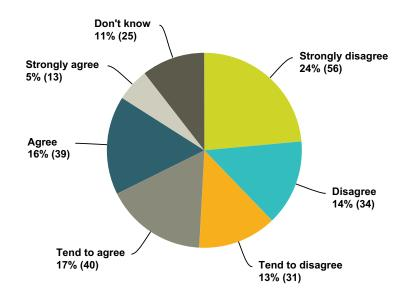
Answer Choices	Responses	
Strongly disagree	4%	9
Disagree	5%	12
Tend to disagree	12%	28
Tend to agree	25%	60
Agree	25%	59
Strongly agree	18%	42
Don't know	12%	28
Total		238

Q45 I believe changes to our facilities, either through renovation or building new, need to occur:



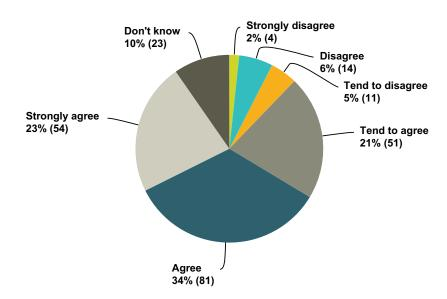
Answer Choices	Responses	
Immediately	9%	22
Soon (1-2 years from now)	38%	90
Later (around 5 years from now)	18%	43
Much later (10 or more years from now)	10%	23
Never	5%	11
Don't know	21%	49
otal		238

Q46 If we decide to renovate, I am comfortable with physical changes being made to our two existing worship spaces at Christ Church and St. Ignatius.



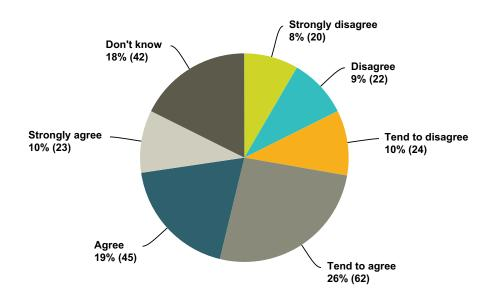
Answer Choices	Responses	
Strongly disagree	24%	56
Disagree	14%	34
Tend to disagree	13%	31
Tend to agree	17%	40
Agree	16%	39
Strongly agree	5%	13
Don't know	11%	25
Total		238

Q47 If we decide to renovate, I am comfortable with physical changes being made to our Parish Hall facility.



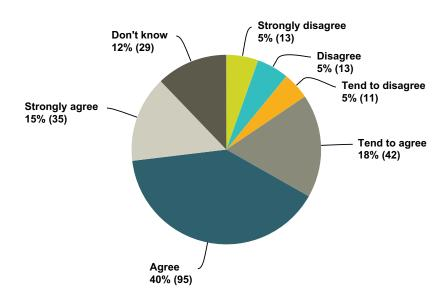
Answer Choices	Responses	
Strongly disagree	2%	4
Disagree	6%	14
Tend to disagree	5%	11
Tend to agree	21%	51
Agree	34%	81
Strongly agree	23%	54
Don't know	10%	23
Total		238

Q48 I am comfortable worshipping in the Parish Hall if the Parish Hall were renovated to look and feel more like a traditional worship space.



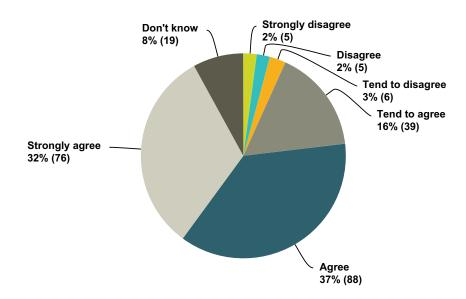
Answer Choices	Responses	
Strongly disagree	8%	20
Disagree	9%	22
Tend to disagree	10%	24
Tend to agree	26%	62
Agree	19%	45
Strongly agree	10%	23
Don't know	18%	42
Total		238

Q49 If renovation to our existing buildings occurs during that renovation, I would be willing to attend worship services in Parish Hall.



Answer Choices	Responses
Strongly disagree	5% 13
Disagree	5% 13
Tend to disagree	5% 11
Tend to agree	18% 42
Agree	40% 95
Strongly agree	15% 35
Don't know	12 % 29
Total	238

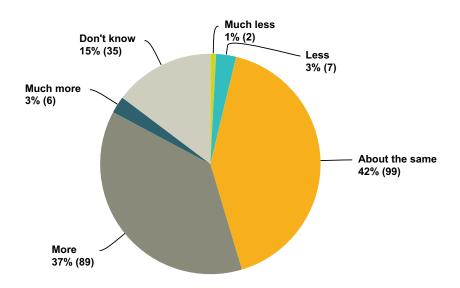
Q50 Our leadership is doing a good job communicating with the congregation while we assess the need for changes or additions to our worship and facilities.



swer Choices	Responses	
Strongly disagree	2%	5
Disagree	2%	5
Tend to disagree	3%	6
Tend to agree	16%	39
Agree	37%	88
Strongly agree	32%	76
Don't know	8%	19
tal		238

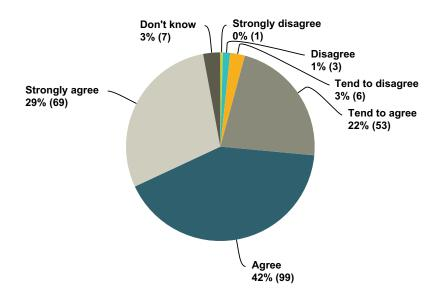
Q51 If we decide to move forward with changes to our facilities (either renovation or new build), my total financial giving to the church in the next three years is likely to be

Answered: 238 Skipped: 28



Answer Choices	Responses	
Much less	1%	2
Less	3%	7
About the same	42%	99
More	37%	89
Much more	3%	6
Don't know	15%	35
Total		238

Q52 Overall, my church does a good job providing me with the information that enables me to give joyfully to the work of the church.



Answer Choices	Responses	
Strongly disagree	0%	1
Disagree	1%	3
Tend to disagree	3%	6
Tend to agree	22%	53
Agree	42%	99
Strongly agree	29%	69
Don't know	3%	7
Total		238